

# **VertiGIS Support Portal**

## **QUICK MANUAL -**

# For ConnectMaster-Direct Customers

#### Version

CONNECTMASTER-SUPPORT PORTAL\_Quick Manual\_DC Users\_English\_V1.0

#### **Publisher**

VertiGIS GmbH, Dr.-Schauer-Strasse 26, A-4600 Wels / Austria <u>www.vertigis.com</u> <u>www.connectmaster.com</u>

## Legal Notes

© Copyright VertiGIS GmbH.

All rights reserved.

ConnectMaster® is a registered trademark of VertiGIS GmbH (hereinafter referred to as VertiGIS). All other trademarks and product names in this documentation are registered trademarks of the relevant companies. Reference to brand names in the text shall be in the owner's interest with no trademark infringement being intended.

The provision and operation of the Service-Portal is an optional service from VertiGIS in the interest of their customers with an active maintenance contract in addition to the use of the software ConnectMaster®. VertiGIS reserves the right to change this service at its discretion at any time unilaterally or to quit, if there are important reasons requiring it. The use of the Support-Portal by authorized users of the client is voluntary and without any liability for any damages incurred by the customer. The storage and processing of customer data is only for the purpose of service and information to the benefit of the customer. By using this service you accept the legal notes.

#### **Technical Support**

As a **ConnectMaster Direct Customer** with active maintenance contract you can use the following support channels:

| SUPPORT PORTAL               | Language   |
|------------------------------|------------|
| https://support.vertigis.com | EN, DE, FR |

| E | MAIL                              | Language   |
|---|-----------------------------------|------------|
| C | onnectmaster-support@vertigis.com | EN, DE, FR |

| PHONE   |                      | Lang. | Hotline-Phone     |
|---------|----------------------|-------|-------------------|
|         | Austria              | DE    | +43 59 908 100    |
|         | Switzerland          | DE    | +41 31 561 54 95  |
| EUROPE  | Switzerianu          | FR    | +41 31 561 54 50  |
|         | Germany              | DE    | +49 898 3931 5200 |
|         | Other Countries EUR  | EN    | +49 898 3931 5200 |
| ASIA &  | Australia            | EN    | +61 386 760 735   |
| PACIFIC | Other Countries APAC | EN    | +61 386 760 735   |

As a **client of an authorised ConnectMaster partner**, please send any technical support enquiries to your responsible partner support representative.

#### Content

| 1 | PRE | REQUISITES   | 2                |
|---|-----|--|------------------|
|   |     | Customer-Account<br>Service-Desk<br>Processes in Place   | 2<br>2<br>2      |
| 2 | Sta | RTING PAGE   | 2                |
| 3 | Sub | MIT A REQUEST  | 2                |
|   |     | Open an Incident<br>Open a Help Request<br>Statuses of Support Cases   | 2<br>3<br>3      |
| 4 | Con | MMUNITY  | 3                |
|   | 4.1 | Product Ideas  | 4                |
| 5 | OVE | erview of Your Cases   | 4                |
| 6 | HEL | P CENTER   | 4                |
| 7 | Que | ESTIONS – MORE INFO?   | 4                |
| 8 | АРР | ENDIX  | 5                |
|   | 8.1 | SEVERITY-LEVELS AND SERVICE TARGETS 8.1.1 Service Times and Time Definitions 8.1.2 Service-Targets 'Incidents' 8.1.3 Service Targets 'Help Requests' 8.1.4 Service Targets 'Product Ideas' | 5<br>5<br>5<br>5 |





## 1 Prerequisites

#### 1.1 CUSTOMER-ACCOUNT

To use the Support Portal, you need an user account.

If you do not have an account, please send an email to <u>connectmaster-support@vertigis.com</u> or <u>sign-up</u> in our <u>support portal https://support.vertigis.com</u>.

Remark: Based on the ConnectMaster standard maintenance contracts a maximum of two support portal users per customer will be accepted as default

#### 1.2 SERVICE-DESK

To process your service requests VertiGIS provides a service desk.

This service desk is divided into groups with regional support responsibility and functional specialization levels (1st, 2nd and 3rd level).

When you open a new service request or VertiGIS opens it for you, you will receive a registration e-mail and get a contact person (Case-Manager) assigned to your case.

#### 1.3 PROCESSES IN PLACE

Currently you can open the following types of support requests:

#### • Incident

Report a disruption in the operation of the software, which was probably caused by an error in the software Connect Master®. The Incident Management process is then used to resolve these unforeseen interference by a workaround or a fix (patch in the event of a software error) as soon as possible in compliance with the service level agreement, if the causes are within the control of VertiGIS.

## • Help-Request

Here you can ask questions regarding operation and usage of the software. The prerequisite is that you have completed the Connect-Master® training program and the questions go beyond the content of the training courses and manuals.

Please understand that we will conduct 'bigger' requests as 'projects' and you will be contacted in this case by our sales representative.

Remark: In our support system a Help Request is treated like an Incident marked by a certain status "NORMAL"

#### • Product Idea

VertiGIS is very interested to know the practical experiences and requirements of its customers. So you can post requirements or ideas on missing / new features to be supplemented in Connect-Master®, share your thoughts with other community users and vote for other ideas.

We will check them and make a decision if and when to include in our product development plan. We ask for your understanding, that in this process we will not predict or commit definitive delivery dates (apart from individual exceptions). There is no obligation for VertiGIS to implement product ideas as long as there is no contractual agreement in place. Please also consider the Guidelines for our Product Ideas community.

#### 2 STARTING PAGE

After haven signed in to <a href="https://support.vertigis.com">https://support.vertigis.com</a>, you will reach the starting page:



Now have three options:

- 1. Submit a request → Incident, Help Request
- 2. Community
- → Product Idea
- 3 Helncenter
- → Get more information

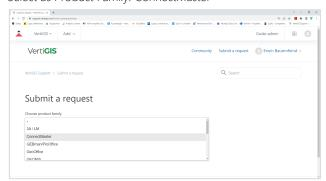
## **3** SUBMIT A REQUEST

By use of the same case form you can open either an Incident or an Help Request.

#### 3.1 OPEN AN INCIDENT

You start with [Submit a request]

Select as Product Family: ConnectMaster



In next step you can put a colleague on cc and he will be informed after the new case was opened.

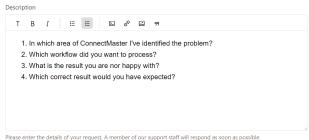


2

Please enter the details of your request.







Next please enter the product group the request belongs to



... and your ConnectMaster Version and the full Build number





Remark: For Business Impacts CRITICAL, MAJOR and MEDIUM this is a crucial information for us. If it's not stated, our agents will definitely ask for it. so you can save time stating it from the beginning, thanks!

> You find the full version number in the ConnectMaster Info-Menu at the entry: Build



If you are not Reseller, then keep the field "Reseller" unticked.

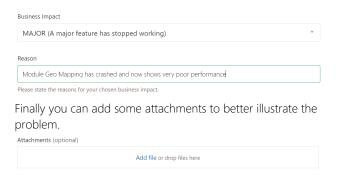
Reseller (optional) 

If you are using on customer side a ticketing system as well, you can state your ticket number to have a crosscheck.



Select the suitable Business Impact. For an "Incident" use the levels: MEDIUM, MAJOR, CRITICAL

For MAJOR and CRITICAL please tell us the reason, why you have chosen this.



#### 3.2 OPEN A HELP REQUEST

It's a very similar procedure like for an Incident (see above) with one important difference. To mark a case to be a "Help Request" please select in the field "Business Impact" the severity NORMAL:



## 3.3 STATUSES OF SUPPORT CASES

The process for Incident/Help Request is using a few but important statuses:

| Open                   | <ul> <li>The case has been registered</li> <li>The VertiGIS agent took over the case</li> <li>The VertiGIS agent is working on the case</li> <li>The VertiGIS agent is in the responsibility to continue processing the case.</li> </ul>   |  |
|------------------------|--|--|
| Awaiting<br>your reply | ■ The VertiGIS agent needs more information from the customer to be able to proceed  ➤ The customer is in the responsibility for carrying out required activities. The VertiGIS agent is waiting for feedback from the customer.  Remark:  o After 7 days, the customer will get a reminder email. o After another 7 days (in total 14 days) the case is set to the status "Solved". |  |
| Solved                 | <ul> <li>The request was solved/answered.</li> <li>The VertiGIS agent or the customer sets the ticket to "Solved".</li> <li>Remark:         <ul> <li>After 28 days, the ticket gets closed by the system automatically and can no longer be edited.</li> </ul> </li> </ul>   |  |

# **COMMUNITY**

As a user of the VertiGIS support portal, you are automatically a member of the VertiGIS customer community. By this you have the possibility to use the community services related with ConnectMaster.

3





#### 4.1 PRODUCT IDEAS

The ConnetMaster Product Ideas are the first community service being offered. See also 1.3 Processes in Place

You start with [Community] ...



#### ... then select [Ideas – ConnectMaster]



Here you can see the existing Posts (= Ideas), vote for them or open your own new Product Idea.

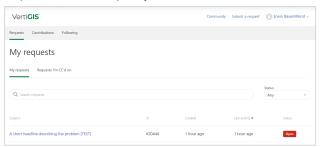
Remark: Please consider our Community Guidelines and the Template how to write meaningful Posts. Thank you very much!

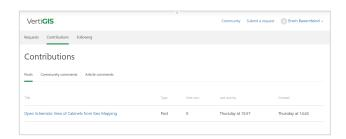
## 5 OVERVIEW OF YOUR CASES

You can achieve an overview of your cases by checking out the menu "Requests" in your personal menu area.



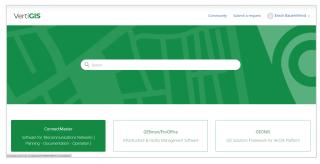
A screen will appear, where you either see your Support Requests (Incident, Help) or your Product Ideas:





## 6 HELP CENTER

When you select the [ConnectMaster] tile at the Starting Page, you reach the ConnectMaster Help Center.



You reach the ConnectMaster Help Center Page with helpful information and download possibilities.

This is currently under construction and will be switched live successively.

## 7 QUESTIONS – MORE INFO?

If you still have more questions or need help in the application of our VertiGIS Support Portal, please contact:

connectmaster-support@vertigis.com





## 8 APPENDIX

#### 8.1 SEVERITY-LEVELS AND SERVICE TARGETS

The figures in the table show the VertiGIS internal service targets (statistical average) for the product ConnectMaster and are not a commitment and intended for information purposes only. Changes remain at the sole discretion of VertiGIS.

Primarily, the individual contractual agreements apply.

#### 8.1.1 Service Times and Time Definitions

| Service Times                 | Service Times  |  |  |  |
|-------------------------------|--|--|--|--|
| ALL Customers<br>(excl. APAC) | <ul> <li>Normal Business Hours</li> <li>Timezone: (UTC+01:00+Summertime) Berlin, Bern, Wien</li> <li>Monday to Tuesday: 08.30 to 17.00</li> <li>Friday: 08.30 to 13.00</li> <li>Public Holidays excluded: Germany/Sachsen (Support Center Dresden)</li> </ul>                  |  |  |  |
| APAC<br>Customers             | <ul> <li>Normal Business Hours</li> <li>Timezone: (UTC+10:00+Summertime) Canberra,<br/>Melbourne, Sydney</li> <li>Monday to Thursday: 09.00 to 17.00</li> <li>Friday: 09.00 to 16.00</li> <li>Public Holidays excluded: Australia/Victoria (APAC Support Melbourne)</li> </ul> |  |  |  |

| Time Definitions |  |  |
|------------------|--|--|
| Reaction Time    | Time from registration of a case in the Support Portal until the first qualified feedback to the customer                                    |  |
| Processing Time  | Time from registration of a case in the Support Portal until a fulfilment is reported to the customer or published to the customer community |  |

Measuring Method for Time Duration:

The Reaction- and Processing Time are measured as duration. The following time periods are excluded from the calculation of the duration:

- Outside Service Times
- A case is set to ,Pending', which means, the responsibility for carrying out required activities lies with the customer
- A case is set internally to "On Hold", which means, the responsibility to perform required activities is outside the sphere of influence of VertiGIS

## 8.1.2 Service-Targets 'Incidents'

| Standard Severity-Levels 'Incident' [Business Impact] |   |  |  |
|---|---|--|--|
| CRITICAL Entire product does not work                 |   |  |  |
| MAJOR   | MAJOR A major feature has stopped working |  |  |
| MEDIUM A feature is no longer working                 |   |  |  |

| Service-Targets 'Incident' |                  |   |                   |
|----------------------------|------------------|---|-------------------|
| Severity                   | Reaction-Time    | / | Processing Time   |
| CRITICAL                   | 2 Business-Hours | / | 2 Business-Days   |
| MAJOR                      | 2 Business-Days  | / | 8 Business-Weeks  |
| MEDIUM                     | 2 Business-Days  | / | 12 Business-Weeks |

## 8.1.3 Service Targets 'Help Requests'

| Standard Severity-Levels 'Help Request'<br>[Business Impact] |  |  |  |
|--|--|--|--|
| NORMAL Question about how to do something                    |  |  |  |

| Service-Targets 'Help Request' |                |   |                 |  |
|--------------------------------|----------------|---|-----------------|--|
| Severity                       | Reaction-Time  | / | Processing Time |  |
| NORMAL                         | 1 Business-Day | / | 5 Business-Days |  |

## 8.1.4 Service Targets 'Product Ideas'

No standardized service goals are applied in this product management process.

Please refer to the Product Feedback Guidelines in our Support Portal.



© VertiGIS

5